

More Precision

capaNCDT // Capacitive displacement sensors and systems



Sensor system for thickness measurement of plastics

Messdatenanzeige

-

combiSENSOR

-



- One-sided thickness measurement in one axis
 - Integrated temperature measurement
 - Special plug for fast sensor connection
 - Thickness measurement based on ε_{i}
 - Determination of ε, with known thickness
 - Ease of use via web interface

In its sensor housing, the combiSENSOR combines an eddy current displacement sensor and a capacitive displacement sensor. This unique sensor concept enables one-sided thickness measurement of electrically non-conductive materials on metallic objects. Its field of application is the absolute thickness measurement of plastic film or of plastic coating on metal plates. Connected to the sensor via a cable, the controller processes and calculates the signals in order to put them out via interfaces. Calculation of the two sensor signals provides compensation of mechanical changes such as thermal expansion, deflections or eccentricity in the measurement device. Due to the redundancy of this combined sensor principle, the measured thickness value remains unaffected by any changes in the measurement setup. Due to the high temperature stability, the combiSENSOR provides high measurement accuracy even with fluctuating temperatures.

Fields of application

- Non-contact thickness measurement of plastic films
- Non-contact thickness measurement of coated metals
- Measurement of the applied adhesive
- Lateral profile due to a traversing axis

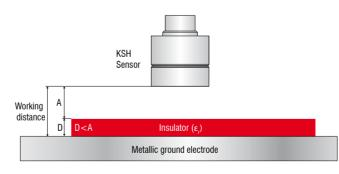


Web interface The web interface for sensor and controller configuration opens via Ethernet

Measuring principle

6

The construction of the eddy current measurement coil and the capacitive measurement electrodes is concentric. Both sensors measure against the same spot. The signal of the capacitive displacement sensor is a function of the working distance, the thickness of the insulator (D) and the dielectric constant of the insulator material (ε). At the same time the eddy current displacement sensor measures the distance to the ground electrode (e.g. metal sheet or metal roller positioned behind the film). The controller outputs both single signals as well as the difference between capacitive sensor and eddy current sensor. Also the dielectric constant can be calculated with known thickness and working distance.



Thickness measurement:

If the dielectric constant ε_r and the working distance from the ground electrode are known, the controller calculates the insulator thickness D from the sensor signals.

Calculation of the dielectric constant: If the thickness of the Insulator D and the working distance from the ground electrode are known, the controller calculates the dielectric constant of the insulator.

22



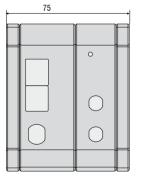
Controller type		KSS6420 KSS6430		KSS6420(01)	KSS6430(01)		
Sensor		KSH	5(01)	KSH10			
Target thickness (insulator thickness) 1)		40 µm.	3 mm	40 µm 6 mm			
Working distance		2 mm	. 5 mm	4 mm 10 mm			
Min. diameter measurement surface)	45 r	nm	65 mm			
Resolution ^{2) 3)}	static, 100 Hz	0.0018 % FSO	0.0004 % FSO	0.0030 % FSO	0.0006 % FSO		
Nesolution / /	dynamic, 3.9 kHz	0.0075 % FSO	0.0015 % FSO	0.0120 % FSO	0.0025 % FSO		
Bandwidth		analo	analog: 1 kHz (3 dB) 4), digital: 2.6 3900 Sa/s (adjustable)				
Linearity	$\leq \pm 0.05$ % FSO						
Temperature stability	Sensor (+10 +50 °C)	±50 ppm					
iemperature stability	Controller (+10 +50 °C)	±50 ppm	±50 ppm	±50 ppm	±70 ppm		
Temperature range	Operation	controller: +10 +60 °C; sensor: -10 +85 °C; sensor cable: -10 +125 °C					
	Storage	sensor, cable: -10 + 100 °C; controller: 0 + 75 °C					
Supply	1236 VDC (5.5 W)						
	Analog	capacitive, eddy current and differential signal: 010 V (short circuit proof); internal sensor temperature signal (not scaled)					
Output	Ethernet	capacitive, eddy current, differential and internal temperature signal: 24 Bit					
	EtherCAT	capacitive, eddy current, differential and internal temperature signal: float					
Trigger	TTL, 5 V						
Target geometry	straight surface or min. diameter 200 mm ⁵⁾						
Protection class	sensor: IP54, controller: IP40						
Weight		sensor: 80 g; controller: 750 g					

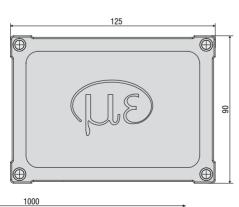
FSO = Full Scale Output

¹⁾ Insulator thickness below 40 μ m on request; ²⁾ RMS noise related to mid of measuring range ³⁾ Difference signal of the digital output, measured with working distance = 50 % FSO

⁴⁾ only valid when sampling rate = 3900 Sa/s
⁵⁾ Reference material ground electrode: VA steel (1.4571) or aluminum. Changes of the ground electrode (material or geometry) require a recalibration of sensor and controller by the manufacturer.

Controller





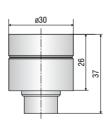
5.8

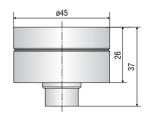
~50

14.5

KSH5 sensor







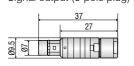
Scope of supply:

- KSH sensor
- Sensor cable 1m
- Controller
- PC6200 3/4 supply and trigger cable (3m)

Accessories:

SCAC3/5 signal output cable analog (3m)

SCAC3/5 connector Signal output (5-pole plug)



4 Accessories

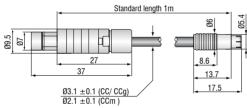
capaNCDT

Sensor cable	Cable CCx,x / CCx,x/90	Cable CCmx,x / CCmx,x/90	Cable CCgx,x / CCgx,x/90
Description	Low-outgassing cable up to 4 m length, for applications in clean rooms	Low-outgassing cable up to 4.2 m length, for applications in clean rooms, UHV and EUV	Robust cable up to 8 m length, for industrial applications
Temperature stability	-100 °C to +200 °C	-100 °C to +200 °C	-20 °C to +80 °C (permanent) -20 °C to +100 °C (10;000 h)
Outer diameter	3.1 mm ±0.1 mm	2.1 mm ±0.1 mm	3.1 mm ±0.1 mm

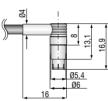
Bending radius 3x cable diameter during installation; 7x cable diameter for movement; 12x cable diameter recommend at continuous movement

	for ser	Cal sors CS00		nnector typ CS05 / CSE		CSE1	for sensors			nnector type CS2 / CSE2 /	B CS3 / CSE3 /	/ CS5 / CS10
Design	2 x straight connector		1 x straight / 1 x 90° connector		2 x straight connector		1 x straight / 1 x 90° connector					
Model	CCx,xC	CCmx,xC	CCgx,xC	CCx,xC/90	CCmx,xC/90	CCgx,xC/90	CCx,xB	CCmx,xB	CCgx,xB	CCx,xB/90	CCmx,xB/90	CCgx,xB/90
Standard 1 m	•		•	•		•	•		•	•		•
1.4 m		•			•			•			•	
2 m	•		•	•		•	•		•	•		•
2.8 m		•			•			•			•	
3 m	•			•			•			•		
4 m			•			•			•			•
4.2 m		•			•			•			•	
6 m			•			•			•			•
8 m			•			•			•			•

Sensor cable with connector type C



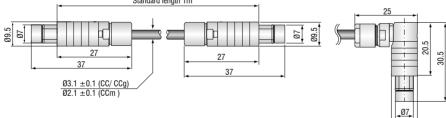
Connector type C/90



Connector type B/90

Ø10

Sensor cable with connector type B Standard length 1m

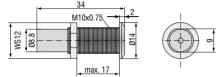


Accessories capaNCE	OT 6110	6200	6500
MC2.5 Micrometer for sensor calibration, range 0 - 2.5 mm, Resolution 0.1 μ m. Suitable for sensors CS005 to CS2	•	•	•
MC25D Digital micrometer for sensor calibration, range 0 - 25 mm, adjustable offset (zero). Suitable for all sensors.	•	•	•
HV/B Vacuum feed through triaxial	•	•	•
UHV/B Vacuum feed through triaxial for ultra-high vacuum	•	•	•
PC6200-3/4 Power-/trigger cable, 4 pin, 3 m		•	
SCAC3/4 Signal output cable, (necessary for multi-channel applications), 4 pin, 3 m		•	
SCAC3/5 Signal output cable, analog, 5 pin, 3 m	•		
SC6000-1,0 Synchronization cable, 5 pin, 1 m		•	•
CA5 Preamplifier cable 5 pin, 5 m			•
PS2020 Power supply for DIN rail mounting; Input 230 VAC (115 VAC); Output 24 VDC / 2.5 A; L/W/H 120x120x40 mm	•	•	

24

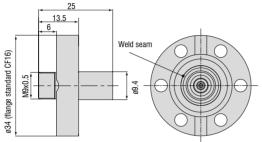


HV/B Vacuum feed through (Art.-no. 0323050)



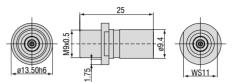
Max. leak rate 1×10^{-7} mbar \cdot I s⁻¹, compatible with connector type B

UHV/B Vacuum feed triax with flange CF16 (Art.-no. 0323349)



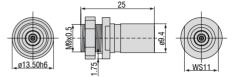
Max. leak rate 1x10e-9 mbar · I s-1, compatible with connector type B

UHV/B Vacuum feed triax weldable (Art.-no. 0323346)



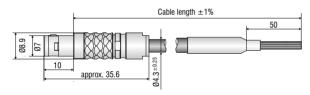
Max. leak rate $1x10e^{\cdot9}\,mbar\cdot I\,s^{\cdot1},$ compatible with connector type B

UHV/B Vacuum feed triax screwable (Art.-no. 0323370)

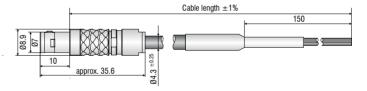


Max. leak rate 1x10e $^{.9}\,mbar$ \cdot I s $^{.1},$ compatible with connector type B

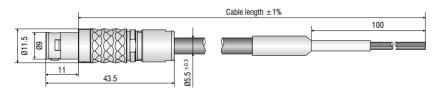
SCAC3/4 Signal output cable (Art.-no. 2902104)



SCAC3/5 Signal output cable (Art.-no. 2902112)



PC6200-3/4 Power-/trigger cable (Art.-no. 2901881)

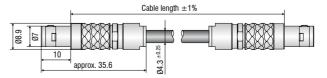


SC6000-1,0 Synchronization cable (Art.-no. 2903473)

10

approx. 35.6

CA5 Preamplifier cable (Art.-no. 2903180)



Cable length $\pm 1\%$ 08.9 0XX Ø4.9 ±0.25

Sensors and Systems from Micro-Epsilon



Sensors and systems for displacement, distance and position



Optical micrometers and fiber optics, measuring and test amplifiers



Sensors and measurement devices for non-contact temperature measurement



Color recognition sensors, LED analyzers and inline color spectrometers



Measuring and inspection systems for metal strips, plastics and rubber



3D measurement technology for dimensional testing and surface inspection



MICRO-EPSILON USA 8120 Brownleigh Dr. · Raleigh, NC 27617 / USA Phone +1/919/787-9707 · Fax +1/919/787-9706 me-usa@micro-epsilon.com · **www.micro-epsilon.com**